### EXCLUSIVE • BREAKTHROUGH • VERSATILITY • PRODUCTIVITY



Hillsborough, NJ 08844













INDUSTRY CHANGING • BOLD • INNOVATIVE • FAST

# **SHOCKWAVE CHOICE**

Because every shop is different, the exclusive SHOCKWAVE package is available on two of Rotary's most legendary

products: the two-post product family and the inground Smartlift®, giving you even more options for increased speed and productivity.







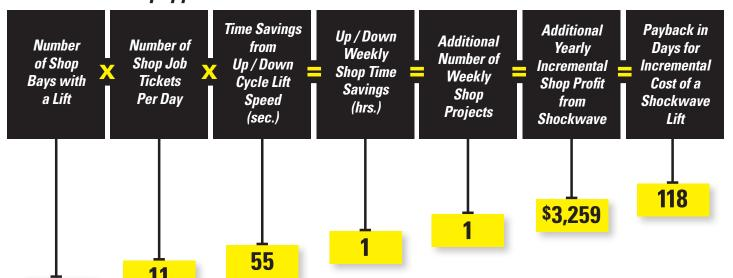
## **SHOCKWAVE RETURN**

Only Shockwave Equipped lifts give you the tools you need to boost bay productivity and immediately increase your shop's number of service tickets per bay. Here is just one example:



10,000 lbs. (4,535 kg) capacity asymmetrical lift

#### SHOCKWAVE Equipped ROI "Dollarizer" for Lifts



Study based on a 1 bay shop working 40 hrs per week per bay. 11 daily shop tickets with an average ticket revenue of \$98.00.

Data from a 2011 Time & Motion study of 1000 vehicles being serviced or repaired in multiple repair shops and dealerships

See what Shockwave can do for your business with our interactive ROI calculator. Simply use this QR code or go to

#### www.rotarylift.com/shockwave

for a fully customizable snapshot of how we can help your business grow in today's competitive market.





**Rotary World Headquarters** Madison, IN 47250, USA

www.rotarvlift.com













#### INTRODUCING THE WORLD'S FASTEST LIFT

Shockwave Equipped Rotary Lifts come standard with the SPEED. CHOICE & RETURN on investment that will help you achieve your goals of greater technician productivity and higher profits.

Designed specifically for bays where service speed is paramount, Shockwave Equipped lifts are the fastest in the world; helping you keep step with the ever changing demands in the vehicle service industry.

This innovative. industry changing technology is only available from Rotary, the world's most trusted lift.



#### Spotline<sup>™</sup> motion activated laser helps spot vehicles the first time

Equipped with pads, arms or our new pad/arm hybrid



**SHOCKWAVE SPEED** 

#### DC power reduces operating cost



#### 2X faster rise and descent




# More productivity makes happier technicians

#### SPOTTING A VEHICLE ISN'T ALWAYS EASY. THE PATENT PENDING SPOTLINE LASER SYSTEM HELPS CENTER CARS IN THE BAY QUICKLY AND **ACCURATELY THE FIRST TIME.**

Greatly reduces spotting time by shooting a green laser line down the center of the bay and on to the vehicle's hood and dash

When you center the vehicle on the line, you're right where you need to be for a quick lift.






Motion sensor turns laser on and off for longer life.

**ONLY SHOCKWAVE EQUIPPED LIFTS GIVE YOU** A CHOICE OF LIFT SUPERSTRUCTURES TO MATCH YOUR SHOP'S NEEDS.



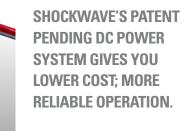
Hybrid superstructure is primarily for unibody vehicles and select frame

Hybrid pad shown with optional inner arm kit. Comes complete with various adapters.



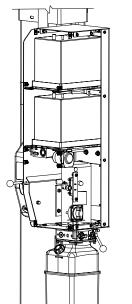
Or choose between two **STANDARD ARM PACKAGES** (2-stage or 3-stage) which pick up a wide variety of vehicles.

10,000 lbs. lifting capacity (4,535 kg)



Uses two standard Group 24 batteries (Batteries not included)

Its built in battery charger uses 110v power, eliminating the need for expensive 220v wiring:



#### An installation savings of 80% or more!

Your Shockwave Equipped lift will even operate during a power outage



SHOCKWAVE'S EARTH SHATTERING SPEED IS ACHIEVED THROUGH THE COMBINATION OF ITS PATENT PENDING DC POWER SYSTEM AND OTHER TECH FRIENDLY FEATURES.

User friendly features such as SPOTLINE and your choice of superstructures gets vehicles in the bay and in the air and down faster than any other lift.



Its 25 second rise and 19 second descent is TWICE as fast as other standard lifts!

SHOCKWAVE'S INCREASED RISE HEIGHT PROVIDES ADDITIONAL HEADROOM AND **WORKSPACE FOR YOUR TECHNICIANS.** 



The world class speed and available options o a Shockwave Equipped lift are a game changer for your business and technicians. You'll see immediate increases in productivity and revenue



Reduces crawling on dirty floors.

that will help you retain your best employees.

"It's the best lift I've ever used. It's quicker, it's more efficient, and it operates very smoothly. The technicians love these lifts. I wouldn't even consider putting anything else in.'

> - Gene Byrd, Fixed Operations Director Ed Morse Automotive Group Alabama and Florida franchises

Speeds based on weight of vehicle